Use of the Longitudinal Immigration database (IMDB) to Inform Immigration Research

Athanase Barayandema
Social and Aboriginal Statistics Division
Statistics Canada

Outline of presentation

- Context
- Sources of data on immigration
- Overview of the Longitudinal Immigration Database (IMDB)
- Uses (and limitations) of the IMDB

Context

- ♦ IMDB is managed by Statistics Canada on behalf of a federal-provincial consortium led by Citizenship and Immigration Canada (CIC).
- ◆ The data was created to respond to the need for detailed and reliable data on the performance and impact of immigration policies and programs.
- ♦ Aim of this talk: discuss the use of the IMDB in the context of immigration (policy) research

Sources of information on immigrants

- Census and National Household Survey
 - Very large sample of immigrants
 - Detailed info on place of birth, language, etc. as well as wide range of socio-economic variables
 - ♦ No "at landing" and immigration program info
 - limited to 5 year snapshot
- Regular surveys on a variety of topics
 - ♦ General Social Survey (GSS), Labour Force Survey (LFS)
 - Ask questions to identify immigrants
 - Broad social context but small numbers and limited detail on immigrant characteristics

Sources of information on immigrants

- Dedicated ad hoc immigrant surveys
 - ◆ For example, Longitudinal Survey of Immigrants to Canada (LSIC)
 - ◆ Follow same immigrants 6 months, 2 years, and 4 years after landing
 - ◆ Conducted infrequently (2005 last collection)
 - Detailed information on immigrants with broad social context but expensive and now getting dated
- Longitudinal Immigration Database (IMDB)
 - ◆ Links an administrative file on immigrant landings with annual (income) tax files

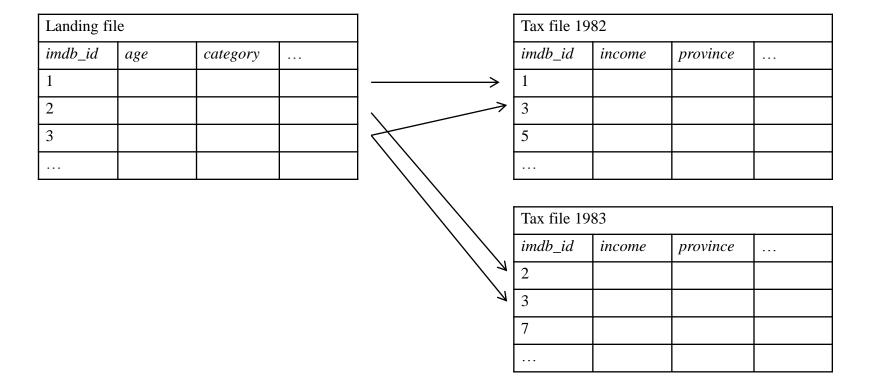
IMDB overview

- Begun in early 1990's
- Created to respond to the need for detailed and reliable data on the performance and impact of Canada's National and Provincial Immigration Programs
- ♦ Large database linking two sets of admin files
 - ♦ Immigrant Landing File (collected from landing form)
 - Personal income tax data with added family information





IMDB structure (relational database)



IMDB overview

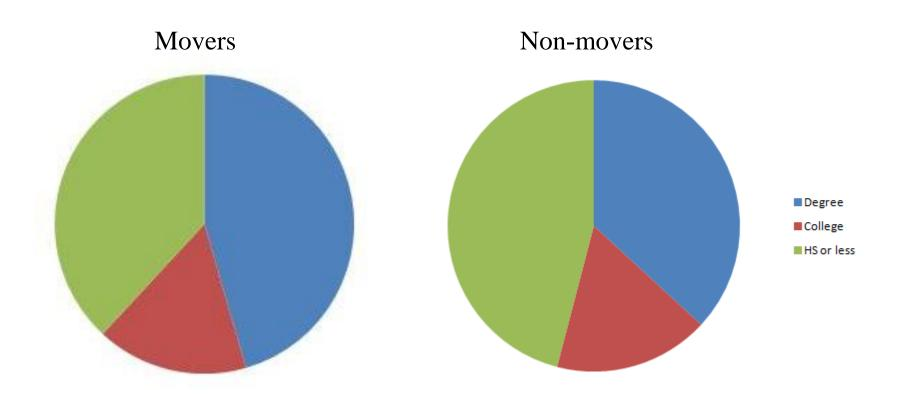
- Coverage
 - ♦ All immigrants landed since 1980
 - Filed taxes at least once since 1982
 - Updated annually
 - ◆ That is, limited to tax-filing immigrants who were linked by our procedures
- Output products
 - Public tables (CANSIM), ad hoc analysis for researchers

IMDB as a source of data for analysis

- Content
 - Detailed characteristics at landing such as admission category, education qualifications, language, country of origin
 - Detailed tax information such as sources of income, industry, deductions, family structure
 - Detailed geography on landing and tax sides
- Analytic uses
 - ♦ Follow immigrants' economic outcomes over time
 - ♦ Inter- and intra-provincial mobility
 - ◆ Local (= small geographic areas) analysis possible
 - Subject to confidentiality constraints
 - ♦ Cross-tabulations, linear and logistic models, multilevel models, survival models, longitudinal analysis
- Some examples follow...

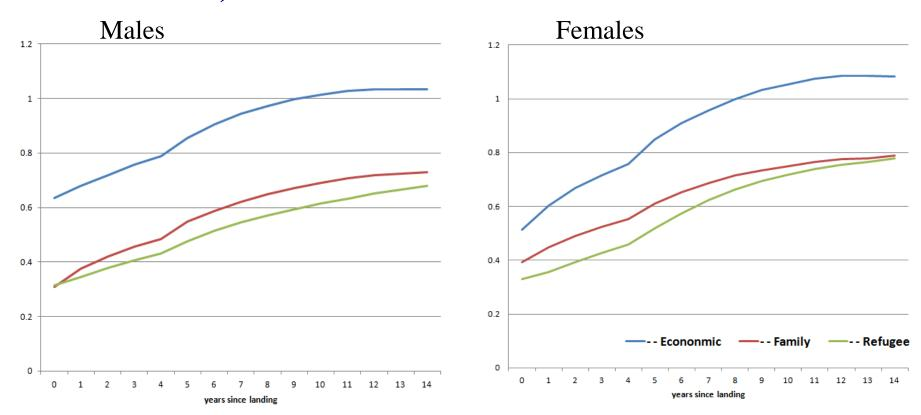


Distributions of education for movers into/out of Toronto versus non-movers



Key observation: the more education you have, the more likely you are to move

Indices of immigrant wage income relative to all Canadians, 1996 cohort



Key observations: economic class fares better, other classes may not reach parity, female immigrants relative to female Canadians fare better

The IMDB (Immigrant Landing File) as a source of data for linkage

- Link to ongoing surveys to improve immigrant detail
 - ◆ Type of immigrant, landing date, etc.
 - ♦ General Social Survey, Labour Force Survey
- ♦ Link to the National Household Survey
 - Data quality evaluation
- ♦ Link to Longitudinal Survey of Immigrants to Canada
 - Extend longitudinality of economic outcomes for respondents to that survey
- ♦ Link to the Address Register for frame enrichment
 - ♦ Households with immigrants for targeted surveys
- Link to health admin data for analysis Canada

Current limitations of the IMDB

- ♦ Limited socio-demographic info after landing
- Limited socio-demographic info before landing
 - ♦ Have tax filing info on immigrants who file before they formally land
 - While the contents are limited, the quality of the data is good
- Limited info on out-migration
 - ◆ Some estimates of out-migration and death are possible based on disappearance from IMDB and auxiliary information
- No info on subsequent generations
- Limited to info collected by admin systems
 - But, these admin systems are driven by policy so the data collected has direct relevance to analyses of those policies
- ♦ Not quite a complete census of immigrant tax-filers

Current limitations of the IMDB

- Only those we find by record linkage techniques
- But, our methodology is improving
 - Constantly improving record linkage techniques involving immigrants
 - ♦ Big files, require lots of computing power
 - ♦ Special considerations like name and country of origin
 - ♦ IMDB uses hierarchical deterministic matching
 - ♦ Very few false positives
 - High linkage rates
 - ♦ For IMDB, find 80% of immigrants with tax info
 - ◆ For working age adults, find 90% (there is a theoretical maximum to linkage)

Some initiatives to improve the IMDB

- Exploring the addition of Temporary Residents
 - ♦ Temporary Foreign Workers, students, refugee claimants
 - ◆ Idea is to follow immigrants through "life cycle" from arrival to citizenship
- Exploring the addition of older files (landing years 1952 to 1979)
- Use linkage "in reverse" to add data to IMDB
 - use student admin system to add post-landing education to the IMDB
 - Citizenship take-up information
- Derivation and addition of new variables
 - Census contextual information for neighbourhood effect
- Culture of ongoing quality assurance and improvement



Questions?

Athanase Barayandema:

athanase.barayandema@statcan.gc.ca

613-404-9212

Social and Aboriginal Statistics Division Help Desk:

fe-sasddssea@statcan.gc.ca

613-951-5979

More information

Canadian Socio-economic Database (CANSIM) tables:

http://www76.statcan.gc.ca/stcsr/query.html?style=emp&qt=income+and+mobi lity+of+immigrants&GO%21=Search&la=en&qm=1&st=1&oq=&rq=0&rf= 0

Statistics Canada Help Desk: infostats@statcan.gc.ca; 1-800-263-1136

http://www.statcan.gc.ca