





## **Census Immigration Data** at your fingertips

**Pathways to Prosperity 2016 National Conference** Ottawa, December 2016

Hélène Maheux **Social and Aboriginal Statistics Division** 



# Major data sources on immigration and ethnocultural diversity

## Administrative data

- Immigrant landing file
- Temporary resident file

## Census of population

#### **Surveys**

- National Household Survey (NHS)
- Ethnic Diversity Survey (EDS)
- Labour Force Survey (LFS)
- General Social Survey (GSS)
- Canadian Community Health Survey (CCHS)
- Longitudinal Survey of Immigrants to Canada (LSIC)

#### **Linked Database**

- Longitudinal Immigration Database (IMDB)
- Canadian Employer-Employee Dynamic Database (CEEDD)
- 2011 National Household Survey linked with Immigrant Landing File
- General Social Survey linked with Immigrant Landing File

Immigration, Refugees Citizenship Canada

**Statistics Canada** 

## **Census Program**

- The Census provides a snapshot of the population, taken every 5 years.
- The most recent Census was conducted on May 10, 2016.
- 2011 National Household Survey (NHS) is the most recent data available to study immigration related issues.



## **Census Program: Immigration and Ethnocultural Content**

### Immigrant status

- landed immigrants / permanent residents
- non-permanent residents
- year of immigration (can identify recent immigrants)

## Citizenship

- Canadian citizens by birth / by naturalization
- citizens of other countries
- dual citizenship

#### Visible minorities

- South Asian, Chinese, Black, Filipino, Latin American, Southeast Asian, Arab, West Asian, Korean, Japanese
- Religious affiliation (decennial)

## Place / Country of birth

- inside Canada
- outside Canada

#### Generational status

- first generation: immigrants
- second generation: children of immigrants
- third generation and beyond

## Ethnic ancestry / origin

- over 200 ethnic or cultural origins
- single / multiple responses

### Language

- mother tongue
- home & work language
- knowledge of official languages and non official languages
- First official language spoken



## <u>www.statcan.gc.ca</u> Home → Census Program

#### Information and services

The **2011 Census of Population Program** information holdings include data, analytical, reference and geography products. Videos present highlights and provide an overview of our major releases. Custom services are available for more complex information requests.

#### **Data products**



Statistical information including tabulations, profiles, microdata and data visualizations.

#### **Analytical products**



An analytical perspective on Census of Population Program topics.

#### Reference materials



Supporting documentation to assist users with understanding and interpreting Census of Population Program information.

#### Geography



Geographical information that will assist with interpreting Census of Population Program information.

#### Video centre



A collection of videos providing insight and highlights from the major releases.

#### Census consultation



Data users and interested parties across Canada are asked for their views on the type and extent of information they believe should be available from the census.



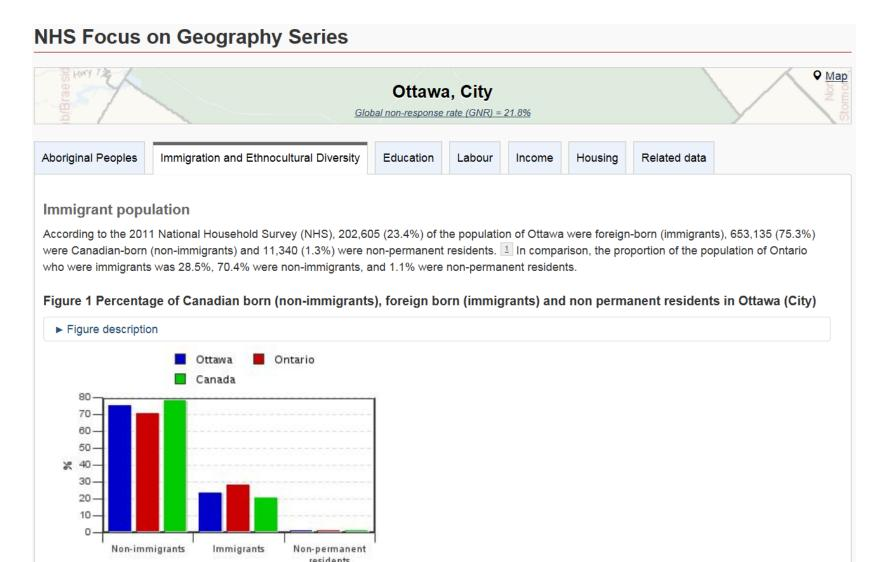
## **Home** $\rightarrow$ **Census Program** $\rightarrow$ **Data products**

#### 2011 National Household Survey: Data tables Selected Demographic, Cultural, Educational, Labour Force and Income Characteristics (730), First Official Language Spoken (4), Age Groups (8D) and Sex (3) for the Population of Canada, Provinces, Territories, Census Metropolitan Areas and Census Agglomerations, 2011 National Household Survey About Data table Map Download Related data Select data categories for this table Geography → Geographic index Age groups (8D) ~ **~** Canada Total population in private households by age group Sex (3) **~** Submit Total - Sex Canada 1 Global non-response rate (GNR) □ = 26.1 % First official language spoken (4) English and Selected demographic, cultural, educational, labour force Total population in private households by first and income characteristics (730) official language spoken 2 English French French Total population in private households by age group 32,852,325 24,545,120 7,419,185 347,755 0 to 4 years 1,873,690 1,372,760 403,550 9,915 5 to 9 years 17,910 1,803,420 1,402,120 374,180 10 to 14 years 1.915.685 1,492,930 388.900 30.020 34.060 15 to 19 years 2,160,270 1.669,730 452,620 2,163,790 1,683,200 446.000 27,965

20 to 24 years

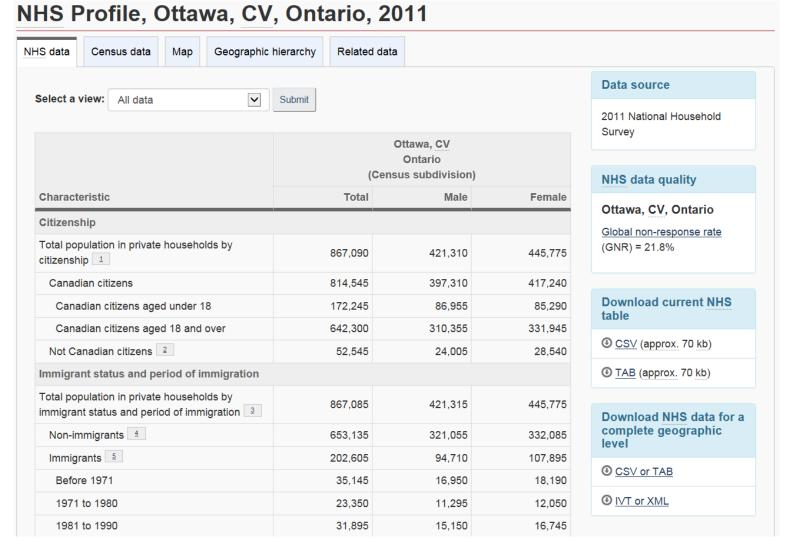


## **Home** → Census Program → Data products



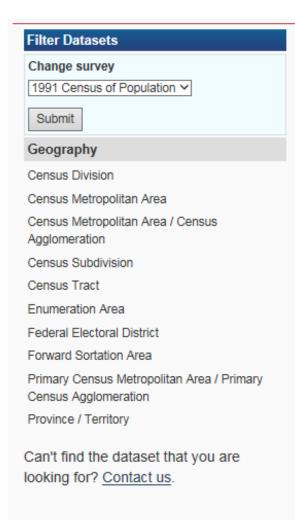


## **Home** $\rightarrow$ **Census Program** $\rightarrow$ **Data products**



# Home $\rightarrow$ Census Program $\rightarrow$ Census of Population Program Data sets (1991 to 2011)

Formats: HTML Beyond 20/20



#### 1991 Census of Population Showing 1 to 10 of an entries Sort by - table title Sort 1. ARCHIVED - Profile of Census Divisions and Subdivisions - Part A Catalogue number: 100701 Release date: September 15, 1992 Formats: HTML Beyond 20/20 2. ARCHIVED - Profile of Census Divisions and Subdivisions - Part B Catalogue number: 100801 Release date: June 1, 1993 Formats: HTML Beyond 20/20 ARCHIVED – Profile of Census Metropolitan Areas and Census Agglomerations -Part A Catalogue number: 100702 Release date: September 15, 1992 Formats: HTML Beyond 20/20 ARCHIVED – Profile of Census Metropolitan Areas and Census Agglomerations -Part B Catalogue number: 100802 Release date: June 1, 1993

## Other Channels of Access

- Data Liberation Initiative (DLI)
  - Public Use Microdata Files (PUMF): 1971 to 2011 Census, 2011 NHS
- Research Data Centre (RDC)

(https://crdcn.org/)

Census Microdata File:
 1911, 1921, 1931, 1941, 1951, 1971, 1976, 1981, 1986, 1991, 1996, 2001, 2006, 2011 (Census & NHS)

Custom tabulations

(STATCAN.infostats-infostats.STATCAN@canada.ca)

1971 to 2011 Census, 2011 NHS



## **Upcoming 2016 Census release**

Release date	Release topic
February 8, 2017	Population and dwelling counts
May 3, 2017	<ul><li>Age and sex</li><li>Type of dwelling</li></ul>
May 10, 2017	Census of Agriculture
August 2, 2017	<ul><li>Families, households and marital status</li><li>Language</li></ul>
September 13, 2017	• Income
October 25, 2017	<ul><li>Immigration and ethnocultural diversity</li><li>Housing</li><li>Aboriginal peoples</li></ul>
November 29, 2017	<ul> <li>Education</li> <li>Labour</li> <li>Journey to work</li> <li>Language of work</li> <li>Mobility and migration</li> </ul>

## Census Program: advantages & limitations

## Advantages

- more than 100 years of historical data
- detailed information on birthplace, ethnic origins, population groups, languages, etc.
- wide range of socio-economic variables
- large sample size 20% and 33% of the population is sampled
- data available for small geographic areas

### Limitations

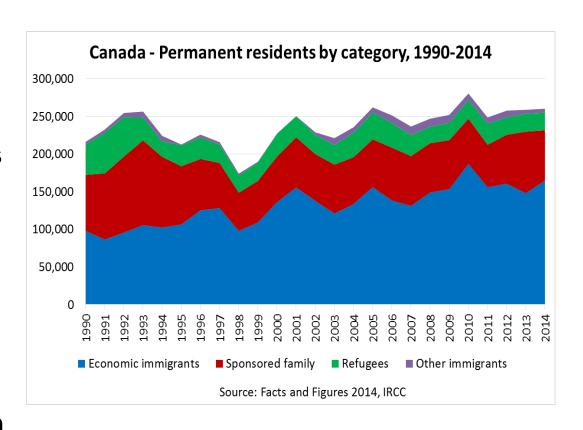
- not longitudinal data cannot follow the same respondent over time
- no "at landing" information
- no immigration program information

## **Immigrant admission category**

- Immigrants are admitted into Canada for different reasons
  - Economic immigrants: Contributing to Canada's economy
    - Skilled workers
    - Canadian experience class
    - Caregivers
    - Business programs (Entrepreneurs, Investors, Self-employed)
    - Provincial nominees
  - Immigrants sponsored by family: Reuniting with family members
  - Refugees: Seeking protection and escaping persecution
    - Protected Persons in Canada
    - Resettled Refugees
- The conditions under which they immigrate are associated with socio-economic outcomes after admission

## **Immigrant Landing File**

- Administrative records prepared by Immigration Refugee Citizenship Canada
- It covers all immigrants who landed in Canada from 1980 to present
- Information are collected at the time of immigration, not after immigration.
- Does not account for deaths or out-migration



## **New content in 2016 Census?**

- Planning to add 2 new variables to 2016 Census of Population, by linking the IRCC Immigrant Landing File
  - 1. Admission category

This variable will refer to the immigration program or group of programs under which an immigrant has been granted for the first time the right to live in Canada permanently by immigration authorities.

2. Applicant type

This variable will refer to whether an immigrant was identified as the principal applicant, the spouse or the dependant on the application for permanent residence.

- Objective: Broaden access and simplify dissemination process
  - Edit and impute inconsistencies and missing values between census responses and linked administrative values.
  - Prepare reference material to explain the new variables and the individual admission categories
  - Determine dissemination strategy in Spring 2017.

## **Contact information**

## **General enquiries**

- 1-800-263-1136 (toll free)
   7:30 a.m. to 7:30 p.m. Monday to Friday (Time zones within Canada)
- E-mail: <u>STATCAN.infostats-</u> <u>infostats.STATCAN@canada.ca</u>